

School Toilets

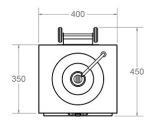
Kestrel Court Harbour Road Portishead Bristol BS20 7AN

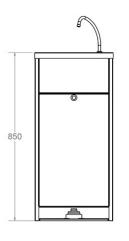
Phone: 01275 400456

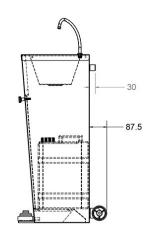
Web: https://www.school-toilets.co.uk Email: sales@school-toilets.co.uk

Portable Wash Basin - Foot Pump Operated









Product Code: WBSH-PUMP

The pump operated portable wash basin provides on site hand washing in areas where there is no mains water supply and no waste water connections.

Supplied with a manual foot pump (no electric required) and a 10 litre fresh water container and 10 litre waste water container the portable wash basin can be placed exactly where it is needed. Easily moved the hand wash basin is mounted on four wheels with two of the wheels supplied with brakes to ensure it doesn't move when sited.

Ideal for school sports days, visitor days and any occasion that requires temporary on site hand washing.

Delivery

Typically 1 to 2 working days

Tech Spec

Width: 500mm Front to Back: 400mm Height: 866mm

Manual foot pump (no electricity required)

Swivel basin spout

10 litre fresh water container10 litre waste water container

Left hand tap hole

Complete with 32mm waste with flexible waste pipe into waste container

Four caster wheels (two braked)

Related products

We also supply wall mounted basins in other sizes, or alternatively inset wash basins to mount into vanity units are available.

**All pictures shown are for illustration purpose only and may be subject to change without notice. Actual product may vary due to product enhancement.

All dimensions shown are for guidance only and may be subject to change or alteration without notice. All items manufactured or purchased separately from a third party to fit our products should be checked against the actual dimensions of the physical product before purchase. We will not be liable for third party costs and consequential loss associated with the items not fitting third party components.**